# International Journal of Mechanical Engineering

# Behavior of Textile Waste Water by Coalescing Two Stage Water Treatment Mechanical System

# HARIPRASHATH M $^1$ & VADIVEL S $^3$

PG Student & UG Student, Erode Sengunthar Engineering College, Perundurai, Erode

Dr. S ARULMOZHI, Ph. D<sup>2</sup>

Faculty, Erode Sengunthar Engineering College, Perundurai, Erode

*Abstract* - Remedying of textile wastewater is challenging as the wastewater contains poisonous compounds which may have minimal biodegradability. Dyes, surfactants, detergents, biocides, plus more are employed in order to increase the textile procedure also to create clothing proof against actual physical, chemical, and natural agents. New technology are developed in the last decades and especially advanced oxidation procedures (AOPs) have proven considerable potential intended for the treating company effluents. These procedures however are pricey and large-scale apps are still hard to find. additionally, the complicated oxidation chemistry changes the pollutants in to a very sizable volume of degradation intermediates which can end up being even more poisonous compared to preliminary compounds. in this particular study, a mixed two-stage water recycle treatment was set up to spice upward the high quality and recuperation rate of used again water. The major treatment incorporated the flocculation and sedimentation system, twin fine sand filtration units, a good ozonation unit, invert osmosis (RO) program, and an ultrafiltration (UF) system. The particular secondary treatment integrated an ozonation device, a sand filtration unit, and UF and RO techniques. Ozonation greatly reduces the color simply by 90. 29 plus 96. 37 instances during the major ozonation and 2nd ozonation stages, correspondingly. RO had the particular simplest removal price. Further research need to cross-check combining this particular textile industry a lot more sustainable.

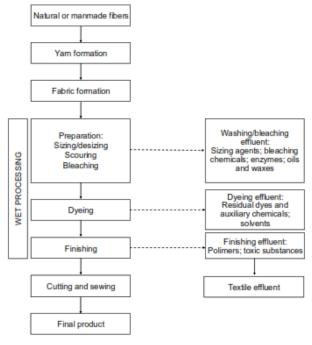
Index Terms - oxidation process, ozonation, RO system. wastewater treatment, textile.

#### INTRODUCTION

Considerable amounts of high-quality drinking water are required for wet processing of fabrics. Depending on the shade, the technique and the harmful chemicals used in a certain textile process, the estimated consumption will go from 50 to 240 l of water per kilogram of finished fabric or in a city like Tirupur as much as 90 million lt of water for each day. The content of the wastewater can differ, but the primary characteristics are: high natural content; existence of dyes, dyestuff and other harmful chemicals; inorganic substances like sodium hydroxide, sodium hypochlorite, salt sulfide, hydrochloric acidity and sodium chloride; solvents and liquids.

Moreover, textile effluents frequently have high heat range and pH between 4 and twelve. Insoluble fibers are often present in the effluent and can cause blockage of pipes. Since shown in Shape 1 wastewater streams developed in several steps of the textile process are blended to form the alleged textile wastewater. The particular effluent developed all through the preparation steps usually involves dimension agents such as starch, polyvinyl alcoholic beverages (PVA), carboxymethyl cellulose (CMC) and polyacrylic acid, enzymes used to eliminate the dimension agents, soaps and detergents used to remove wax and other impurities from the fabrics and bleaching agents. This particular wastewater stream is biodegradable at minimum to a certain extent and provides the highest share to the natural and natural download of the fabric wastewater.

Chemical dyes and pigments are everywhere around all of us. People learnt earlier in their background how to draw out colors from natural resources and utilize them to paint daily objects and also to show their skills and spirituality. In 1856, a young college student called William Perkin synthesized by error the first artificial dye, mauveine, using coal tar. This individual was in truth wanting to synthesize quinine, a compound used to cure wechselfieber. He soon recognized that the crimson solution obtained could color silk and was quick to understand the significance of his finding. That will "accident" made your pet famous and offered a great behavioral instinct to the development and growth of textile and publishing industry. Actually the technology utilized until then to color fibers was your same as in Roman times and synthetic dyes constituted a great enhancement as they are stable molecules, their binding to the fabrics was a lot more proof than those of natural dyes and their colors more vivid.



# FIGURE 1

WET PROCESSING OF TEXTILE DYES

#### LITERATURE

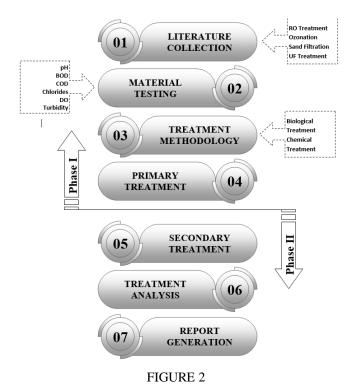
The particular textile industry utilizes large quantities of water in phases, such as pre-treatment, bleaching, dyeing, and printing, which demand approximately 100–200 T of high-quality drinking water per kilogram of textile product and therefore generate huge amounts of color wastewater. The wastewater produced by fabric industry contains natural matter, toxic chemicals derived from repairing agents, detergents, chemical dyes, and salts and therefore is among the most polluting among all business wastes. The recalcitrant substances in the water are harmful to aquatic life because they reduce light penetration. As a result, searching a powerful method of treating and reusing wastewater from the textile industry is highly challenging.

The particular potential for ozonation makes it popular in water recycle systems. On the contrary, the drawbacks is benefit investment costs and energy consumption. Furthermore, effluent salinity must be removed for fabric wastewater reuse. This is pointed out there that typical fabric wastewater may contain 6. 0 wt% NaCl or 5. 6 wt% Na2SO4. Membrane separations may help achieve drinking water quality for recycling where possible and allows poison removal and drinking water reuse for certain applications. They designed ultrafiltration (UF)–diafiltration to separate a dye/Na2SO4 aqueous mixture and has achieved 98% desalination efficiency and > 97% coloring recovery. Some used a UF ceramic membrane for getting rid of a reactive coloring, Reactive Black 5, which was removed by up to 95. 2%. This is remarked that primary treated fabric wastewater with mixed UF–electro dialysis gifts similar parameter beliefs to those of normal feed drinking water.

There are various wastewater treatments for textile wastewater recycle, such as built wetland, activated co2, ion exchange. However, the constructed wetland has poor elimination effect on color and the job section of it is very large. Turned on carbon has a higher removal rate on water-soluble chemical dyes, but it is unable to adsorb suspended strong (SS) and insoluble dyes. Besides, the activated carbon is difficult to make the operating cost of it is high. Although ion exchange treatment has great removal rate on some specific dissolved pollutants, it is not the treatment of a sizable number of multi-component textile wastewater. UF is an excellent pre-treatment process. RO has great effects on the residual color and remaining salt.

#### METHODOLOGY

The particular schematics of drinking water reuse treatment procedures. Pre-treatment and natural treatment techniques have been introduced in. Therefore, the treatment technology of reused water from fabric wastewater was released in this research after biochemical treatment.



### METHODOLOGY

#### MATERIAL TEST

The sampling program was conducted in a selected textile company with a manufacturing capacity of seventy-five, 1000 MLD located at Tirupur, Indian. The sewage guidelines and corresponding requirements are listed in Table below. The particular CODcr in the effluent of natural treatment was similar to that formerly described, however the color value was slightly higher because of the increased color in the raw water.

# TABLE I

Parameter	Unit	Raw Wastewater Value	Discharge Standard	Drinking Water Standard
pН	-	8.96-12.50	6-9	6.5–8.5
COD	mg/L	400-1000	80	3
BOD	mg/L	200–450	20	None
Color	times	400-1500	50	15
NH <sub>3</sub> -N	mg/L	4-21	10	0.5
ТР	mg/L	1–20	0.5	None
TN	mg/L	7–46	15	None
SS	mg/L	50-250	50	None
Turbidity	NTU	Uncertain	None	1
Hardness	mg/L	Uncertain	None	450
Cl	mg/L	Uncertain	None	250
SO <sub>4</sub>	mg/L	Uncertain	None	250
Fe	mg/L	Uncertain	None	0.3
Cu	mg/L	Uncertain	None	1.0

#### POLLUTANT CONTENTS OF INFLUENTS FROM A TEXTILE WASTEWATER

Natural processes are frequently the desired option for treatment associated with wastewater. They may be regarded as to have lower environmental impact plus costs in assessment with other types of treatments, basically because they need only slight or

#### Copyrights @Kalahari Journals

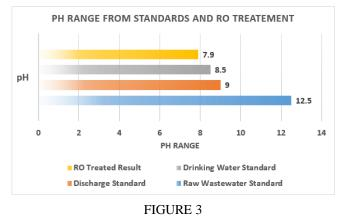
International Journal of Mechanical Engineering 1312

even no addition associated with chemicals and sensible amounts of power. They may be based upon the ability associated with microorganisms to change the contaminants plus use them because causes of energy, co2 along with other minerals which usually are important regarding their growth. Natural treatment is the most typical treatment for fabric wastewater nowadays. Organisms that can weaken azo dyes are usually necessary for effective treatment of fabric wastewater. These organisms need to possess enzymes like azoreductases and oxidases. The particular first enzyme is usually needed to cleave the azo provides and associated along with aromatic amines a lot more accessible. Oxidases are usually fundamental to crack over the previously launched aromatic amines. The particular challenge would become to find organisms endowed with oxidases that may crack down all azo dyes and furthermore thrive in the particular existence of salts and other circumstances typical of fabric effluents. For this particular reason, it is usually very important maintain on looking regarding interesting microorganisms within the majority of different natural environments.

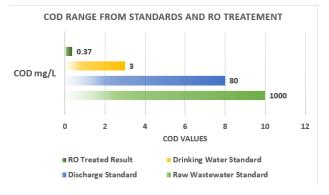
#### **RESULTS ANALYSIS**

### I. PRIMARY RESULTS

Primary results analysis includes, pH. COD, BOD, Color, Phosphorus, Nitrogen, Turbidity, Ammonia were investigated and the results are as shown below.

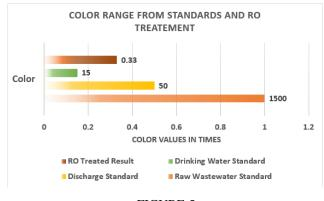








COD RANGE FROM STANDARDS AND RO TREATMENT

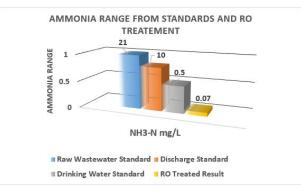




# COLOR RANGE FROM STANDARDS AND RO TREATMENT

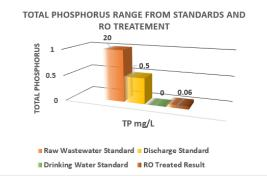
Copyrights @Kalahari Journals

International Journal of Mechanical Engineering 1313



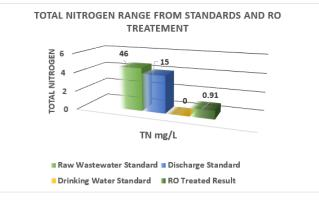
#### FIGURE 6

# AMMONIA RANGE FROM STANDARDS AND RO TREATMENT



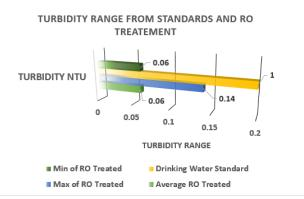


#### TOTAL PHOSPHORUS RANGE AND RO TREATMENT



#### FIGURE 8

# TOTAL NITROGEN RANGE AND RO TREATMENT

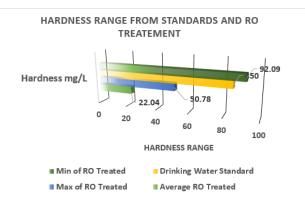


#### FIGURE 9

## TURBIDITY RANGE FROM STANDARDS AND RO TREATMENT

Copyrights @Kalahari Journals

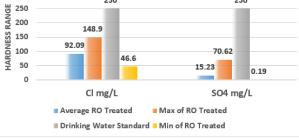
International Journal of Mechanical Engineering 1314



#### FIGURE 10

## HARDNESS RANGE FROM STANDARDS AND RO TREATMENT

CHLORINE AND SULPHATE RANGE FROM STANDARDS AND RO TREATEMENT 250 250 250





# CHLORINE AND SULPHATE RANGE FROM STANDARDS AND RO TREATMENT

# II. SECONDARY RESULTS

Parameter	Unit	Average	Max	Min
pH	-	7.90	8.15	7.74
COD	mg/L	0.44	1.75	0
Color	times	0.32	< 5.00	0
NH <sub>3</sub> -N	mg/L	0.06	0.19	0.01
ТР	mg/L	0.08	0.27	0
TN	mg/L	1.57	6.75	0.12
Turbidity	NTU	0.09	0.26	0.01
Hardness	mg/L	3.45	18.22	0.16
Cl	mg/L	107.75	246.54	31.30
$SO_4$	mg/L	25.03	66.04	0.5
Conductivity	µs∙cm	288.60	941.95	89.64
Total alkalinity	mg/L	67.31	154.94	7.26

# TABLE 2POLLUTANTS OF THE EFFLUENT AFTER THE PRIMARY RO TREATMENT

#### III. Treatment Removal Rate

Ozonation and sand filtration have been well practiced for drinking water treatment—the former in the destruction of chemical and natural contaminants, and these in the elimination of particulate issue. Sand filtration is a good pre-treatment for UF because it removes the organic and natural foulants from the secondary effluent and significantly boosts the UF drinking water flux. Therefore, wastewater was pre-processed by primary sand filte–ozone–secondary sand filter method before membrane treatment. Moreover, PAC was added for the flocculation of wastewater and then brought on before sand filtration to reduce ozone consumption. As shown in Figure 10, the removal rate of SS was the highest (99. thirty four 0. 92%), implemented by color (74.

#### Copyrights @Kalahari Journals

 $01\pm 8.68\%$ ), CODcr (39. eighty-five  $\pm 7.51\%$ ), NH3-N (27. thirty-five  $\pm 31.78\%$ ), TP (13. twenty five  $\pm 15.94\%$ ), and TN (4. 39  $\pm$  twenty five. 02%) after treatment by the response, precipitation, primary fine sand filtration, ozonation oxidation process and secondary fine sand filtration. SS was mainly eliminated during sand filtration. Within addition, turbidity can be eliminated during fine sand filtration, and the average removal rate of turbidity in the secondary fine sand filtration was about 37.  $42\pm 5.21\%$ . The particular ozone dosage in the main ozone aeration tank was approximately 90 g/m3 of wastewater. The particular average removal rates of CODcr, color, NH3-N, TP, and TN were twenty-seven.  $6\pm$  seven. 03%, 69.  $4\pm 6.98\%$ , 23.  $8\pm 33.33\%$ , eighteen. 05  $\pm$  nineteen. 30%, and 5. 63  $\pm$  twenty-eight. 54%, respectively, in the primary ozone aeration tank.

The particular removal rates of NH3-N and TN were mainly positive and negative, correspondingly. This finding signifies that the natural and organic nitrogen in wastewater gradually oxidized into N2/NH3. Fluctuation of TP content in wastewater could be mainly interpreted from the following two aspects. First, soluble inorganic phosphorus that mainly exist in PO4 combined with steel ions (e. Gary the gadget guy., Ca2+, Mg2+, and Fe3+) and then formed sediments. 2nd, areas of macromolecular organic and natural matter in wastewater were degraded into soluble phosphorus through ozonation.

#### TABLE 2

#### RESULTS OF TREATMENT PROCESS AVERAGE DROP AND REMOVAL RATE

Parameter	Unit	Primary Treatment	Secondary Treatment
COD	mg/L	86.18 (99.57%)	115.09 (99.62%)
Color	times	155.34 (99.79%)	129.85 (99.75%)
SS	mg/L	24.39 (100%)	21.01 (96.75%)
NH <sub>3</sub> -N	mg/L	1.27 (94.65%)	1.01 (94.75%)
TN	mg/L	4.99 (84.53%)	11.80 (88.26%)
ТР	mg/L	3.50 (98.36%)	8.50 (99.12%)
Hardness	mg/L	104.23 (82.54%)	309.87 (98.90%)
Total Alkalinity	mg/L	456.71 (87.68%)	1234.45 (94.83%)
Cl	mg/L	1067 (92.05%)	2888 (96.40%)
SO <sub>4</sub>	mg/L	1829 (99.17%)	4775 (99.48%)
Conductivity	S/m	5550 (93.03%)	13,813 (97.95%)
Turbidity	NTU	0.82 (93.18%)	0.69 (88.64%)

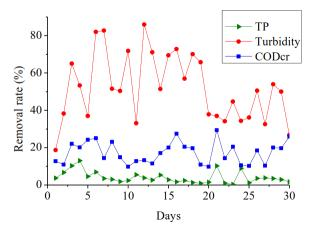


FIGURE 12 REMOVAL RATE OF TP, TURBIDITY, AND CODCR

Copyrights @Kalahari Journals

Vol.7 No.4 (April, 2022)

International Journal of Mechanical Engineering 1316 Natural treatment alone can remove color and minimize the natural content of fabric effluents, but complete degradation and mineralization of the chemical dyes is unlikely, as shown by the previous results and confirmed by earlier studies. Two strategies can be adopted to obtain an effluent that will not harm the obtaining bodies.

In order to further raise the recycle rate of reused water, we continually purified the RO-concentrated water. Given advantage contents of contaminants (CODcr and color) in the RO-concentrated water, ozone dose was adjusted to approximately 118 gary the gadget guy. m3 of wastewater to relieve membrane layer blockage in the future. Contents of pollutants fluctuated somewhat before and after ozone was additional, indicating that ozone could hardly influence hardness, total alkalinity, Cl2, SO4, and conductivity. The elimination rates of CODcr and color were greater than those in the main ozone aeration tank. The particular average removal rates of CODcr and color in the secondary ozone oygenation tank were thirty-five.  $72 \pm six$ . 26% and seventy five.  $36 \pm$  seven. 39%, respectively. The particular removal rates of COD and color in the major and secondary ozone aeration tanks were all lower than those of electrocoagulation-O3 Processes. primary and secondary ozone oygenation tanks were all lower than those of electrocoagulation-O3 process, during which the ozone dose was 280 g·m-3 and the color elimination rate was near to 100%

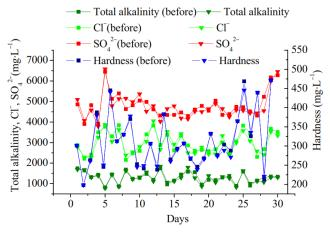


FIGURE 13

POLLUTANT CHANGES TURBIDITY, HARDNESS AND TOTAL ALKALINITY (BEFORE AND

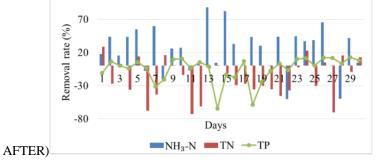


FIGURE 14 REMOVAL RATE OF THE NH3-N, TP, AND TN IN PRIMARY TREATMENT

#### CONCLUSION

The particular research on the particular wastewater treatment will be a promising take action as there will be always a possess to overcome the issue of water air pollution. As from the particular above results, the combined two-stage drinking water reuse treatment has been developed to acquire quality water with regard to reuse in commercial processes. The removal effect and procedure price of the particular combined two-stage drinking water reuse treatment had been investigated.

SS will be mainly eliminated inside the sand purification process. Ozone may thoroughly get rid of colour. The removal prices from the main and secondary ozone aeration tanks had been 69.  $4 \pm 6$ . 98% plus 75.  $36 \pm 7$ . 39%, correspondingly. UF mainly removes CODcr, TP, plus turbidity. RO therapy shows the greatest elimination rate. The elimination rates of CODcr, color, and SO42- by RO therapy were greater than 99%. The removal price of the supplementary reuse system associated with recycled water will be greater than that associated with the primary program due to the particular high ozone dose and utilization associated with a new RO membrane.

The suggested sequential system will be quite effective. Effluents associated with the primary plus secondary recycled drinking water processing systems fulfill the reuse requirements of recycled drinking water. CODcr, color, NH3-N, hardness, Cl2, SO43+,

#### Copyrights @Kalahari Journals

turbidity, Fe2+, plus Cu fulfill the particular standards of household drinking water. The particular removal rate through the conductivity along with new RO membrane layer was higher compared to those during UF-electro dialysis process plus UF ceramic membrane layer, and near to that will during UF-diafiltration procedure. The reuse price of recycled drinking water in the entire system was eighty-six. 8%, higher compared to that during FO-RO system by thirty-one. 8%.

The handled, reused water satisfied the reuse regular and surpassed the particular water standard prices for chemical o2 consumption (CODcr), colour, NH3-N, Hardness, Cl, and Cu2, SO43+, Turbidity, Fe2+.

#### REFERENCES

- Amar, N.B.; Kechaou, N.; Palmeri, J.; Deratani, A.; Sghaier, A. Comparison of tertiary treatment by nanofiltration and reverse osmosis for water reuse in denim textile industry. J. Hazard. Mater. 2009, 170, 111–117.
- 2. Wang, R.; Jin, X.; Wang, Z.; Gu, W.; Wei, Z.; Huang, Y.; Qiu, Z.; Jin, P. A multilevel reuse system with source separation process for printing and dyeing wastewater treatment: A case study. Bioresour. Technol. 2018, 247,

1233–1241.

- 3. Yin, H.; Guo, H.; Qiu, P.; Yi, L.; Li, J. Case analysis on textile wastewater subjected to combined physicochemical-biological treatment and ozonation. Desalin. Water Treat. 2017, 66, 140–148.
- Munagapati, V.S.; Kim, D.S. Adsorption of anionic azo dye Congo Red from aqueous solution by Cationic Modified Orange Peel Powder. J. Mol. Liq. 2016, 220, 540–548.
- 5. Verma, A.K.; Dash, R.R.; Bhunia, P. A review on chemical coagulation/flocculation technologies for removal of colour from textile wastewaters. J. Environ. Manag. 2012, 93, 154–168.
- Katheresan, V.; Kansedo, J.; Lau, S.Y. Efficiency of various recent wastewater dye removal methods: A review. J. Environ. Chem. Eng. 2018, 6, 4676–4697.
- 7. Paz, A.; Carballo, J.; Pérez, M.J.; Domínguez, J.M. Biological treatment of model dyes and textile wastewaters. Chemosphere 2017, 181, 168–177.
- 8. De, C.M.; Da, F.S.; De, T.P. Treatment of wastewater from a cotton dyeing process with UV/H2O2 using a photoreactor covered with reflective material. Water Sci.Technol. 2011, 64, 460–468.
- Punzi, M.; Anbalagan, A.; Aragão Börner, R.; Svensson, B.-M.; Jonstrup, M.; Mattiasson, B. Degradation of a textile azo dye using biological treatment followed by photo-Fenton oxidation: Evaluation of toxicity and microbial community structure. Chem. Eng. J. 2015, 270, 290–299.
- 10. Oller, I.; Malato, S.; Sánchez-Pérez, J.A. Combination of Advanced Oxidation Processes and biological treatments for wastewater decontamination—A review. Sci. Total Environ. 2011, 409, 4141–4166.
- 11. Zhu, C.; Jiang, C.; Chen, S.; Mei, R.; Wang, X.; Cao, J.; Ma, L.; Zhou, B.; Wei, Q.; Ouyang, G.; et al. Ultrasound enhanced electrochemical oxidation of Alizarin Red S on boron doped diamond (BDD) anode: Effect of degradation process parameters. Chemosphere 2018, 209, 685–695.
- 12. Oppong, S.O.-B.; Opoku, F.; Govender, P.P. Tuning the electronic and structural properties of Gd-TiO2-GO nanocomposites for enhancing photodegradation of IC dye: The role of Gd 3+ ion. Appl. Catal. B Environ. 2019, 243, 106–120.
- 13. Musmarra, D.; Prisciandaro, M.; Capocelli, M.; Karatza, D.; Iovino, P.; Canzano, S.; Lancia, A. Degradation of ibuprofen by hydrodynamic cavitation: Reaction pathways and effect of operational parameters. Ultrason. Sonochem. 2016, 29, 76–83.
- Iovino, P.; Chianese, S.; Canzano, S.; Prisciandaro, M.; Musmarra, D. Degradation of Ibuprofen in Aqueous Solution with UV Light: The Effect of Reactor Volume and pH. Water Air Soil Pollut. 2016, 227, 1–9.
- 15. Turhan, K.; Durukan, I.; Ozturkcan, S.A.; Turgut, Z. Decolorization of textile basic dye in aqueous solution by ozone. Dyes Pigment. 2012, 92, 897–901.
- Gomes, J.; Costa, R.; Quinta-Ferreira, R.M.; Martins, R.C. Application of ozonation for pharmaceuticals and personal care products removal from water. Sci. Total Environ. 2017, 586, 265–283.
- 17. Gunten, U.V. Ozonation of drinking water: Part II. Disinfection and by-product formation in presence of bromide, iodide or chlorine. Water Res. 2003, 37, 1469–1487.
- Nadeem, K.; Guyer, G.T.; Dizge, N. Polishing of biologically treated textile wastewater through AOPs and recycling for wet processing. J. Water Process Eng. 2017, 20, 29–39.
- 19. Lin, J.; Ye, W.; Baltaru, M.-C.; Tang, Y.P.; Bernstein, N.J.; Gao, P.; Balta, S.; Vlad, M.; Volodin, A.; Sotto, A.; et al. Tight ultrafiltration membranes for enhanced separation of dyes and Na2SO4 during textile wastewater treatment. J. Membr. Sci. 2016, 514, 217–228.
- 20. Hinkle, K.; Wang, X.; Gu, X.; Jameson, C.; Murad, S. Computational Molecular Modeling of Transport Processes in Nanoporous Membranes. Processes 2018, 6, 124.

Copyrights @Kalahari Journals

Vol.7 No.4 (April, 2022)

International Journal of Mechanical Engineering

- 21. Alventosa-deLara, E.; Barredo-Damas, S.; Alcaina-Miranda, M.I.; Iborra-Clar, M.I. Ultrafiltration technology with a ceramic membrane for reactive dye removal: Optimization of membrane performance. J. Hazard. Mater. 2012, 209–210, 492–500.
- 22. Lafi, R.; Gzara, L.; Lajimi, R.H.; Hafiane, A. Treatment of textile wastewater by a hybrid ultrafiltration/ electrodialysis process. Chem. Eng. Process. 2018, 132, 105–113.
- 23. Jager, D.D.; Sheldon, M.S.; Edwards, W. Colour removal from textile wastewater using a pilot-scale dual-stage MBR and subsequent RO system. Sep. Purif. Technol. 2014, 135, 135–144.
- 24. Liu, M.; Lü, Z.; Chen, Z.; Yu, S.; Gao, C. Comparison of reverse osmosis and nanofiltration membranes in the treatment of biologically treated textile effluent for water reuse. Desalination 2011, 281, 372–378.
- 25. Maeng, S.K.; You, S.H.; Nam, J.Y.; Ryu, H.; Timmes, T.C.; Kim, H.C. The growth of Scenedesmus quadricauda in RO concentrate and the impacts on refractory organic matter, Escherichia coli, and trace organic compounds. Water Res. 2018, 134, 292.
- 26. Luis, P. Chapter 8—Hybrid processes based on membrane technology. In Fundamental Modelling of Membrane Systems; Luis, P., Ed.; Elsevier: New York, NY, USA, 2018; pp. 301–343.
- 27. Wong, S.; Yac'cob, N.A.N.; Ngadi, N.; Hassan, O.; Inuwa, I.M. From pollutant to solution of wastewater pollution: Synthesis of activated carbon from textile sludge for dye adsorption. Chin. J. Chem. Eng. 2018, 26, 870–878.
- 28. Discharge Standards of Water Pollutants for Dyeing and Finishing of Textile Industry (GB 4287-2012). Environmental Protection Department (EPD): Inspection and Quarantine of the PRC, 2012.
- 29. Wang, H.; Zheng, Y.; Zhu, J.; Chen, H.; Zhang, Q.; Ding, L. Ozone Dosage of Advanced Treatment Processes for Raw Water from Huangpu River. Water Purif. Technol. 2010, 29, 73–79.
- Wang, F.; Zhang, Y.; Xue, C.; Shi, Y.; Zhang, K.; Zhang, L. Influence of Ozone Disinfection on Phosphorus Form Transformation in Anaerobic Swine 31. Michael-Kordatou, I.; Michael, C.; Duan, X.; He, X.; Dionysiou, D.D.; Mills, M.A.; Fatta-Kassinos, D. Dissolved effluent organic matter: Characteristics and potential implications in wastewater treatment and reuse applications. Water Res. 2015, 77, 213–248.
- 32. Korenak, J.; Hélix-Nielsen, C.; Bukšek, H.; Petrini'c, I. Efficiency and economic feasibility of forward osmosis in textile wastewater treatment. A case study. J. Clean. Prod. 2019, 210, 1483–1495.
- Verma, A.K.; Dash, R.R.; Bhunia, P. A review on chemical coagulation/flocculation technologies for removal of colour from textile wastewaters. J. Environ. Manag. 2012, 93, 154–168.